



Building ADRC Recruitment and Research Data Management Tools: Lessons Learned in Wisconsin

Nevin Olson, BS, Sr. Research Specialist University of Wisconsin-Madison Dept. of Biostatistics & Medical Informatics











Presentation Overview



- Starting point
- Using a Systems approach
 - Defining data needs and processes
 - Identifying opportunities
 - Process planning
- Achieving results



Wisconsin ADRC Data Management



A Systems view of Data Management

- Data management as a process within the ADRC
- Multiple data management processes
- Data needs within and across all processes



Wisconsin ADRC Data Management Needs

Clinical Core Subjects

- AD / MCI diagnosed
- Healthy Older Adult Controls
- Middle-aged at-risk Adults (parental history positive/negative)



Wisconsin ADRC Data Management Needs



Current/past Wisconsin Comprehensive Memory Program (WCMP) participants

■ 2,000+ in database

Outreach and recruitment to underserved / underrepresented populations

- Low-income
- Minorities
- Rural communities



Wisconsin ADRC Data Management Process Needs



Recruitment

- Demographics
- Source of referral
- Anonymous until consent

Screening / eligibility

- Multiple screening processes
- Multiple protocol eligibility

Participant tracking

- Participation by protocol
- Contacts by study coordinator

Research Data/Protocol Management

- Research administration
- Protocol set-up / management
- Visit tracking/data capture
- Study data management
- Cost of research visit



Wisconsin ADRC Data Management Process Requirements



Study Data Management

- Tracking / reporting
- Analysis
- Collaboration

Timeliness

- Study visit window
- Data reporting window

NACC

- Uniform Data Set (UDS)
- Neuropathology (NP)

Performance monitoring

- Recruitment
- Study participation
- Data integrity



Wisconsin ADRC Data Management Needs



Two distinct data management systems

Management of Participation

Management of Research Data



Wisconsin ADRC Data Management Solutions



- ADRC recruitment Web-based Registry (REGGIETM)
 - Screening, Registration & Contact Management
 - Workflow Management
 - Recruitment Measurement & Reporting
- Research data UW Institute for Clinical and Translational Research (ICTR) Web-based OnCore ® database
 - Protocol Set-up & Management
 - Visit Tracking & Data Capture and Management
 - Data Reporting and Analysis
- Optimal use of each system
- Focus on workflow within each system



Development of Web-base Registry REGGIETM

'Original' ADRC database

- 2,000+ current/past participants
- No participant contact management workflow
- Limited participant screening information
- Limited ability for staff to collaborate
- Limited ability to query useful information for recruitment or identifying participation





Developing Registry Specifications



- Defined data needs
- Defined registry specifications
- Biostatistics & Data Management core conducted assessment of options
 - Determined Customer Relationship Management (CRM) best fit contact management needs
- CRM database solution agreed to by Biostatistics & Data Management, Administrative and Clinical cores





Why Customer Relationship Management software?




- Volunteer participants are the "key" customers during the research process
- Streamlined and standardized contact and screening processes
- Cross-collaboration and participation
- Easier profiling and targeting
- Improved customer service and follow-up
- Business maturity of the CRM model
- Operational efficiency of the CRM model



Major Functions in Web-base Registry REGGIETM



- Web-based access
- Storage of contact and initial screening information
- Intuitive data-mining of contact and screening information
- Shared study recruitment workflow
- Activity coordination, planning and collaboration
- Shared communication and workflow scheduling
- "All-in-one" recruitment/screening/tracking



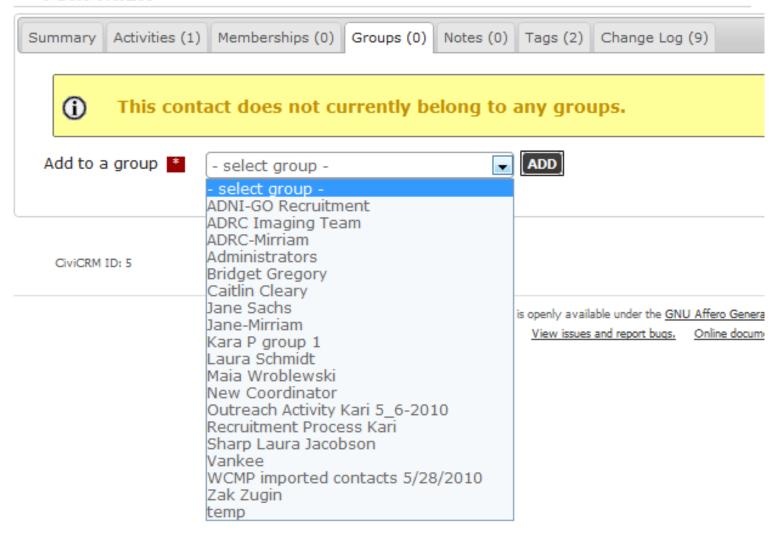
4) Does the potential Study Participant have a DIAGNOSED memory disorder?	
○ Yes ○ No ● Unknown (unselect)	
5) Are you currently taking medication for a memory disorder?	
○ Yes No Unknown/Refused (unselect)	

3) How did you hear about the WCMP?(Check all that apply)
Self
Spouse/Partner
Adult child
Another research participant
Friend/coworker/colleague
UW/VA Memory Clinic Clinician
Specialty Care Clinician
Primary Care Provider
Print Ad
TV Ad
Radio Ad
Radio Interview
TV Interview
Newspaper Interview or article
Community Lecture (specify)
WCMP Lecture
Flyer/Poster/Brochure
Booth at a Community Event
Email
Website
WCMP (pharma study, ADCS study, VA studies)
WRAP
VA Memory Clinic
UW Memory Clinic
MCW Memory Clinic
WAI Dementia Diagnostic Network Clinic
Community event/screening event (specify)
Alzheimer's Association
Area Agency on Aging
Eldercare
Dr. Larry Sullivan- Milwaukee Memory Clinic
Dr. Yucas- Dean Memory Clinic Madison
Unknown/Refused
Other (specify)

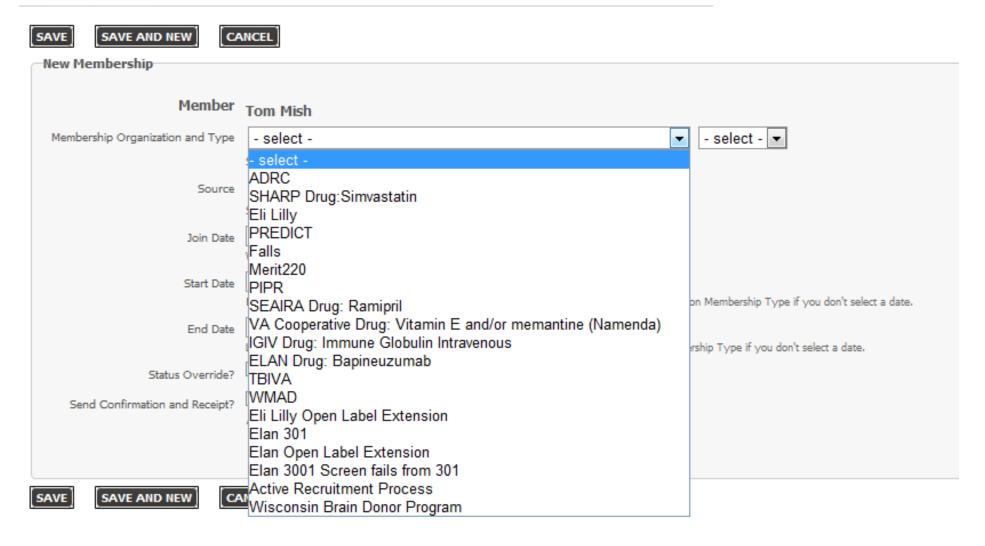
WCMP Participant ICF Outcome	
a1) Outcome of first contact	
© Eligible to continue © Not eligible Age © Not eligible Medical © Not eligible Other (unselect)	
a1) Outcome of first contact	
 Eligible to continue Not eligible Age Not eligible Medical Not eligible Other (unselect) 	
a2) Follow-up Required ◎Yes ◎No (unselect)	
a3) Interviewer (Last Name, First Name)	
Obtain Consent (Must be eligible)	
a4) Verbal consent read	
⊚Yes ⊚No (unselect)	
a5) Participant verbal consent received	
◎ Yes	
© Refused consent Time Constraint	
Refused consent Not Interested Refused consent Reason Unknown	
© Refused consent Other	
(<u>unselect</u>)	

a1) Outcome of first contact
Eligible to continue
◎ Not eligible Age
Not eligible Medical
O Not eligible Other
(unselect)
a2) Follow-up Required ◎Yes ◎No (unselect)
a3) Interviewer (Last Name, First Name)
Obtain Consent (Must be eligible)
a4) Verbal consent read
a5) Participant verbal consent received
Yes
Refused consent Time Constraint
© Refused consent Not Interested
Refused consent Reason Unknown
Refused consent Other
(<u>unselect</u>)
Personal Data Form (Must have consent)
Participant(s) Name:
Prefix First Name Middle Name Last Name Suffix

⊕ Tom Mish

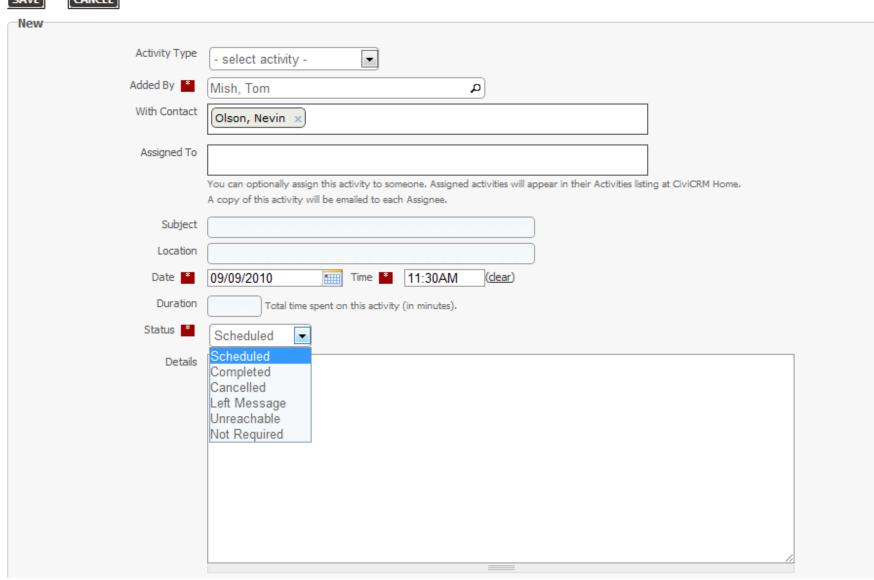


⊕ Tom Mish

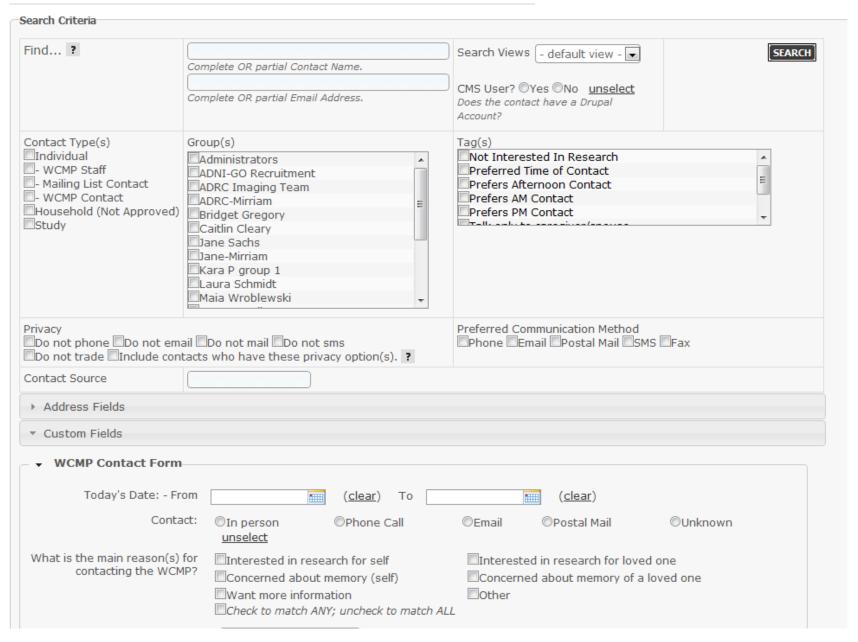


New Activity





Advanced Search



CiviMember

Membership Summary ?

Members by Type	August – New/Renew (Last Month)	September – New/Renew (MTD)	2010 – New/Renew (YTD)	Current #
ADRC Clinical Core Member	<u>6</u>	1	<u>56</u>	<u>60</u>
SHARP Member	<u>0</u>	<u>0</u>	<u>0</u>	<u>o</u>
Eli Lilly Member	<u>0</u>	<u>0</u>	<u>0</u>	2
PREDICT Member	<u>0</u>	<u>0</u>	8	<u>8</u>
Falls Member	<u>0</u>	2	2	2
Merit 220 Member	<u>0</u>	<u>0</u>	<u>0</u>	<u>o</u>
PIPR Member	1	<u>0</u>	3	<u>3</u>
SEAIRA Member	3	2	<u>10</u>	<u>10</u>
VA Cooperative Member	<u>0</u>	<u>0</u>	<u>0</u>	<u>0</u>
IGIV Member	<u>0</u>	<u>0</u>	2	2
ELAN Member	<u>0</u>	<u>0</u>	<u>0</u>	<u>0</u>
TBIVA Member	<u>0</u>	<u>0</u>	<u>0</u>	<u>0</u>
WMAD Member	0	<u>0</u>	<u>0</u>	<u>o</u>
Eli Lilly Open Label Extension Member	<u>0</u>	<u>0</u>	<u>0</u>	<u>0</u>
Elan 301 Member	<u>0</u>	<u>0</u>	<u>0</u>	<u>o</u>
Elan Open Label Extension Member	<u>0</u>	<u>0</u>	<u>0</u>	<u>0</u>
Elan 3001 Screen fails from 301 Member	<u>0</u>	0	<u>0</u>	<u>o</u>
Active Recruitment Process Member	3	<u>0</u>	3	3
ADRC IMPACT Member	<u>0</u>	1	1	1
Brain Donor Program Member	23	<u>0</u>	<u>47</u>	<u>103</u>
Totals (all types)	<u>36</u>	<u>6</u>	132	<u>199</u>

Wisconsin ADRC Performance Monitoring

- recruitment / referral sources, reasons for contact
- # recruitment activities
- # participants from recruitment activities
- % recruitment / referral source categories
- % recruitment / referral source categories eligible / enrolled in ADRC
- % demographic categories

- % demographic categories eligible / enrolled in ADRC
- % demographic categories eligible / enrolled in other studies, protocols
- % recruitment / referral source categories active in studies
- participants recruited/eligible for ADRC, by category
- participants recruited/eligible for other studies, protocols

Wisconsin ADRC Performance Monitoring

- # / % of participants continuing year-to-year, by category
- reasons for loss of participants, by category
- # participants active in other studies, protocols
- % recruitment / referral source categories eligible / enrolled in other studies, protocols
- demographics (age range, gender, ethnicity, race, zip code)

- # participants added per month, by category
- # completed visits, by category
- # completed data sets, by category
- average time, number of contacts needed to recruit into studies/protocols, by category
- # / % recruits active in ADRC, by category
- # / % recruits active in other studies, protocols



UW-Madison ICTR OnCore®



- CTSA research management system
- Secure web-based information management system
- Designed to help make clinical research <u>efficient</u>, <u>well organized</u>, and <u>accurate</u> throughout the <u>life cycle</u> of a protocol
- Currently ~ 200 protocols / 3,000 subjects across UW-Madison

OnCore® for ADRC Research Data

Research Administration

Protocols

- Basic Protocol Setup
- Regulatory Tracking (e.g., IRB, CTRC)
- Protocol activation
- DSMC Reviews

Subjects

- Screening
- Registration
- Consenting
- Eligibility
- Subject Status
- SAEs
- Deviations

Protocol Setup & Management

Calendars

- Procedures & Evaluations
- Initial & Follow Up Schedules
- Visit Tolerances
- Foot Notes

eCRFs

- Forms Design
- Assign forms to studies

Financials

- Study Budgets
- Negotiated Rates
- SOC vs. Research
- CMS compliance assistance
- Payment Milestones

Visit Tracking & Data Capture

Visits

- Automated subject calendars
- Visit & Procedure tracking
- Additional Visits & Procedures
- eCRF completion
- Query resolution
- Biospecimen tracking

Study Data Management

- Data Monitoring
- Data Discrepancy
 Management
- Data Export for Analysis & Reporting

Financial Management

- Automated invoice items
- Generate Invoices
- Study Payment tracking
- Unplanned visits & procedures
- Exceptions



Wisconsin ADRC OnCore® Data Management process



- Study Protocol set-up
- Subject registration
 - Identification/demographics
 - Consent
 - Eligibility
 - On-Study
- Visits
- eCRFs data entry
 - NACC (UDS and NP) and Wisconsin ADRC data
 - Biospecimen tracking

Tracks subjects from protocol screening through autopsy



NEVIN OLSON (CRA_ASSIGNED →) UW-Madison

My Profile Documentation Log Off About

Subject Console

Protocol No.: 1139 Protocol Status: OPEN TO ACCRUAL Subject MRN: 47689456 Subject Name: Abraham Simpson

User: NEVIN OLSON ?
Subject Status: ON STUDY

Sequence No.: adrc00022

Summary	Freeze Panes Freeze Panes is currently supported on Microsoft Windows Internet Explorer 6+ browsers only. Current Subject Calendar Version - V1							
Forms by Status								
Forms By Visit	Procedure	Forms	Treatment					
Demographics			Screening Baseline - AD/MCI/Cog U@1Days U:1@2Days		Annual Visits - AD/MCI/Cog Healthy 1:5@4Years			
Consent			1	2	3	4	5	6
Eligibility	Planned Date		Screening 04/26/2010	Baseline 04/27/2010		Annual Follow-up - Yr 1 04/27/2011	<u>Annual Follow-up - Yr 2</u> 04/26/2012	Annual Follow-up - \(\text{Y}\) 04/26/2013
On Study	Visit Status		Occurred	Occurred				
Treatment	Visit Date		04/26/2010	04/27/2010				
Secretary Control	ELIGIBILITYREVIEW (of Indusion/Exclusion Criteria)	WADRC ScrV1	x					
Follow Up		<u> </u>		×	X ^{1,AN}	xAN	ΔΝ	ΔN
SAEs	INFORMED CONSENT PROCESS	-	X	X	Xisat	X~'	X ^{AN}	x ^{AN}
	CT ANGIO HEAD W & W/O CONTRAST							
Calendar	CORE NEEDLE (CT), CT ANGIO HEAD W & WIO CONTRAST,							
Additional Visits	IOHEXOL 60% 300 MG/ML 50 ML, NEEDLE SET (CT),							
Payments					0.43	×27	-1	
Deviations	Calendar Foot Notes 1. Day 2 - Biomarke	ers Visit MRI	and LP					
Documents/Info	Day 2 - Biomarkers Visit MRI and LP Community dwelling older adult cohort only							
Protocols	3. IMPACT Control/Cohort Only							
Subject MRN	FV. Follow-up Visit IV. Initial Visit M1. Mark this procedure as Not Applicable (NA) on the Subject Visit Update screen if it is not necessary to complete this form							
Switch Subject	NP. Put subject "On Follow-up" to trigger NACC NP formfor completion S1. Biospecimen Collection: Whole Blood							
Type here to search		nection, Will	nie Biood					



Wisconsin ADRC Summary of Lessons Learned



- Collaboration across Cores is critical to success
- 'New" Center advantage of learning from other Center experiences
 - Do's and Don'ts
 - Wish lists





Wisconsin ADRC Summary of Lessons Learned



Optimal use of each system

- Maximize data use within each process
- Minimize points of intersection / data crossover

Focus on workflow within each system

- Minimize data export / import
- Maximize data workflow within the system



Wisconsin ADRC Summary of Lessons Learned



Use of web-based technologies

- Maximize standardization across sites
- Minimize variations among users
- Focus on Data needs across the systems
 - Complementary functions
 - Identify common elements
 - Same / similar format
 - 'Minimum critical specifications'



Wisconsin ADRC Data Management Collaborators



- Biomedical Computing Group (BCG): Dave Towers, Tom Mish, Preethy Kaprakattu, David Tolmie, Debbie Yoshihara, Neeraja Deshpande, Ayuta Padhi, Vince Streif, Jenifer Kriplean, Christopher Harrison, Nevin Olson
- Institute for Clinical and Translational Research (ICTR): Tracy Ohrt, Tamara Walker
- Biostatistics & Medical Informatics: Maritza Dowling, Rick Chappell, Jodi Barnet, Rachel Hunter-Merrill
- Wisconsin ADRC: Sanjay Asthana, Carey Gleason, Cindy Carlsson, Hanna Blazel, Amy Hawley, Kari Paterson, Tamara Markgraf, Jane Sachs, Jackie Lee, Heidi Walaski, Mirriam Rosen, Alyce Marsh











Wisconsin ADRC Data Acknowledgements



- REGGIETM copyright 2010
 University of Wisconsin-Madison
 Biomedical Computing Group, All rights reserved
- OnCore® copyright 2001-2010
 PercipEnz Technologies, Inc. All rights reserved











Wisconsin ADRC Data Management Contact Information



Nevin Olson
Sr. Research Specialist
University of Wisconsin-Madison
608-263-7982
olson@biostat.wisc.edu







