COVID Questionnaire Experience from Mount Sinai

Mary Sano, PhD & Maria Loizos, PhD



COVID Questionnaire Experience from the Mount Sinai ADRC

- In-person human research halted on March 15th
 - T-Cog developed to continue data collection on the UDS
- The COVID questionnaire was developed to better assess participant's feelings during the pandemic
 - Data was collected from 4/23/2020 9/24/2020
 - First administered in English and to those who were due for a follow-up visit
 - Expanded to our entire ADRC cohort who were willing to speak with us
- This is the experience of the first 121 cases
 - 8 participants refused to complete COVID questionnaire
- We have compared demographics and CDR score, as well as looked at responses to the questionnaire and breakdown by ethnicity categorized as "White Non-Hispanic" and "Other"

Demographics by COVID Questionnaire

T CITH

	No COVID	COVID
	Questionnaire	questionnaire
Characteristic	(N = 224)	(n = 121)
Sex (%)		
Male	44	39
Age, mean (SD)	76.91 (8.89)	76.83 (7.32)
Education, mean (SD)	14.63 (3.97)	16.36 (2.73)
Ethnicity (%)		
Non-Hispanic White	42	67
Non-Hispanic Black	22	13
Hispanic	29	14
Asian	5	3
Other	2	2
CDR (%)		
0	67	76
0.5	33	24
Diagnosis (%)		
Normal	67	72
Impaired non-MCI	4	0
aMCI	18	12
naMCI	3	7
AD	5	4
Language (%)		
English	71	91
Spanish	20	4
Mandarin	1	1
Cantonese	3	1
Testing, mean (SD)		
MoCA,	22.75 (4.73)	25.02 (3.53)
NPIQ	1.61 (2.82)	1.32 (2.78)
GDS	2.98 (3.21)	1.98 (2.23)
FAQ	1.3 (3.05)	0.69 (1.67)

PRELI

COVID Responses by Race/Ethnicity

100%

80%

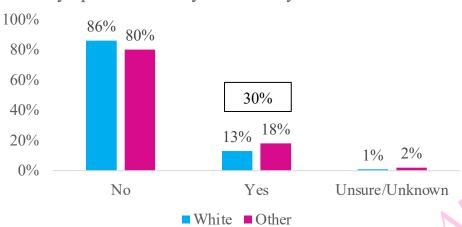
60%

40%

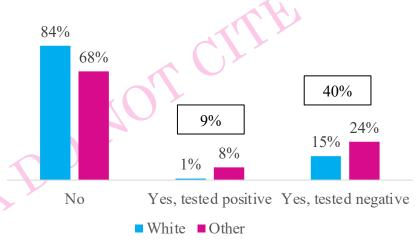
20%

0%

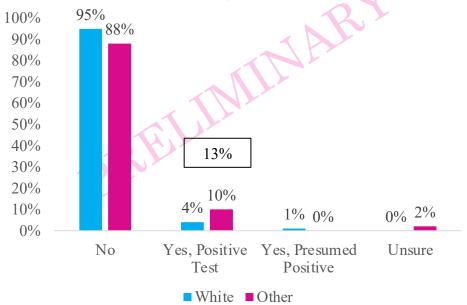
During COVID pandemic, did you experience symptoms that led you to think you had COVID?



Have you ever been tested for COVID-19 antibodies?

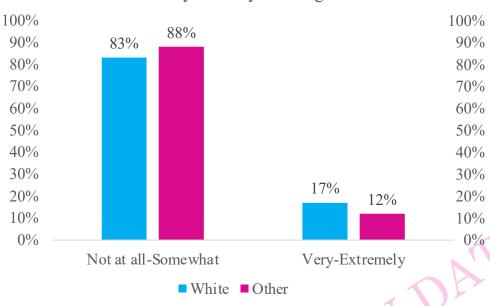




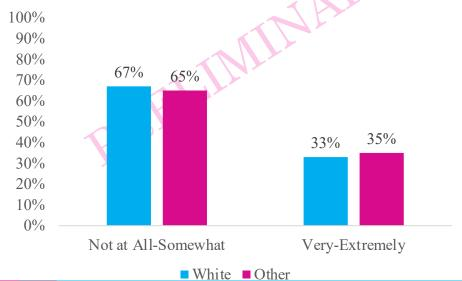


COVID Responses by Race/Ethnicity

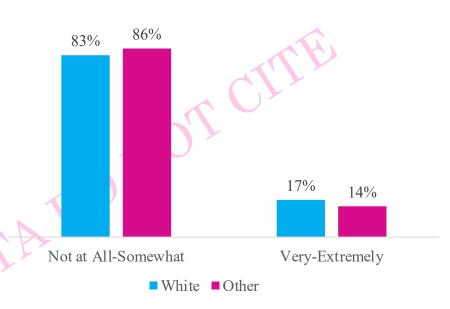
How worried are you that you will get COVID?



How disruptive has the COVID pandemic been to your everyday life?

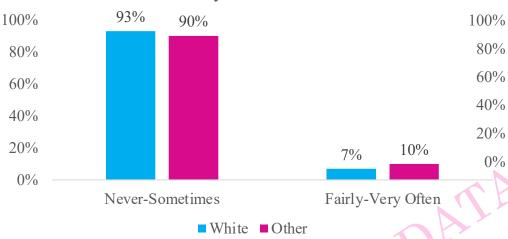


How isolated are you feeling due to COVID?



COVID Responses by Race/Ethnicity

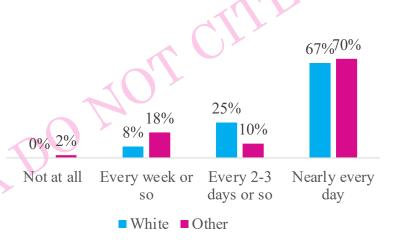
Since the start of COVID, how often have you felt you were unable to control the important things in your life?

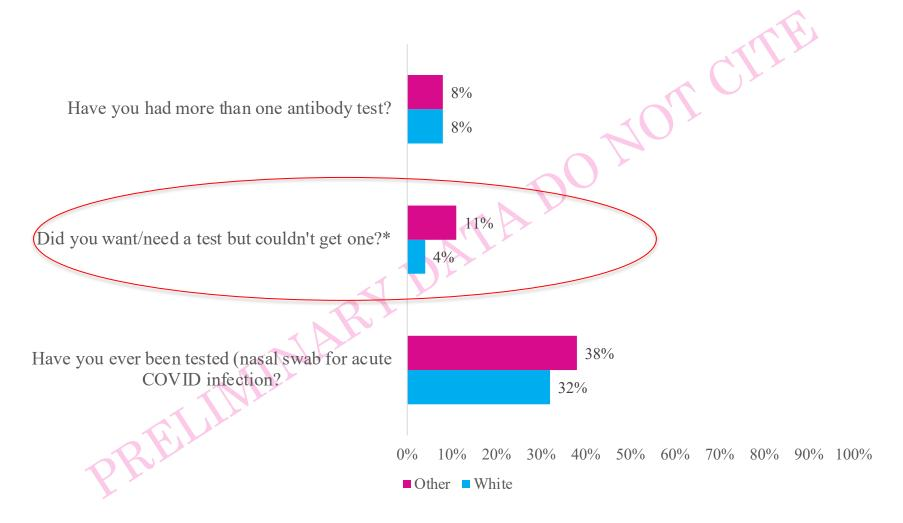


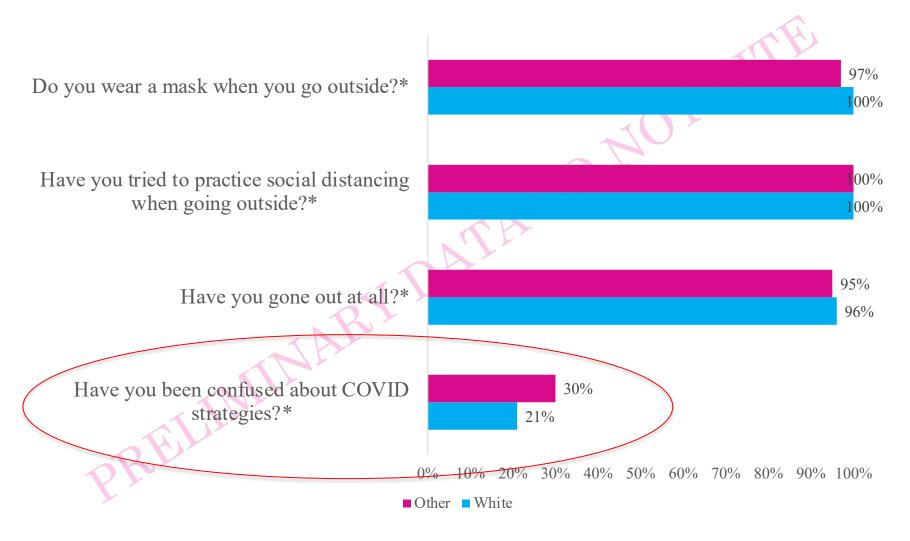
Since the start of the pandemic, have you been worried about job loss?

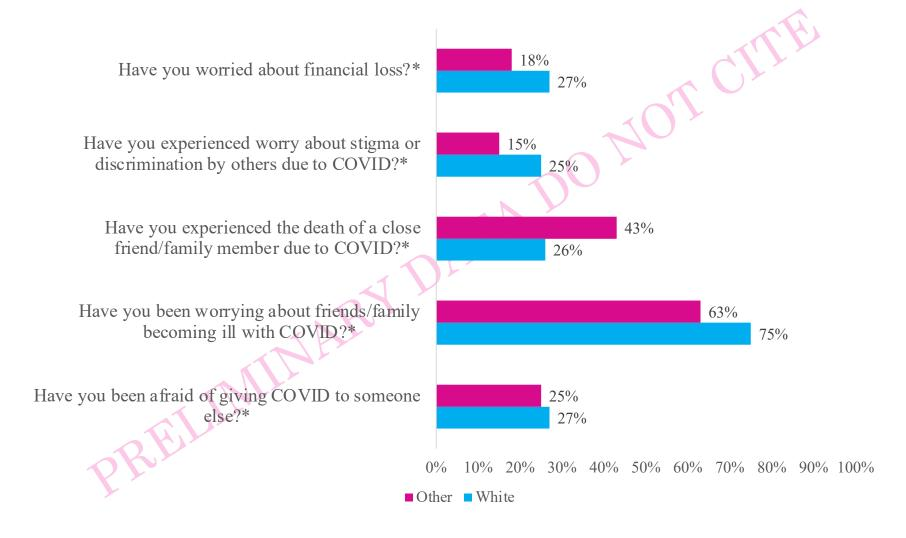


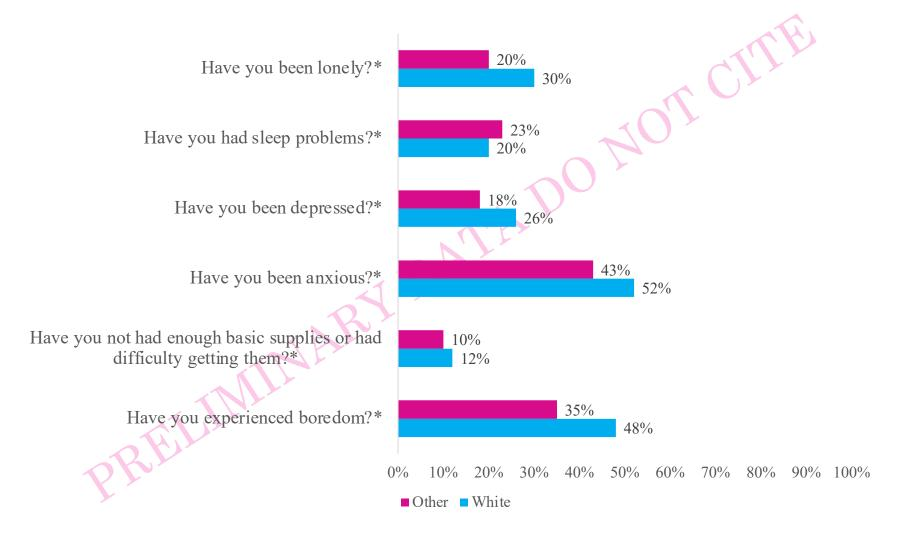
During the past week, how often have you been in communication with friends/family who do not live with you?











Conclusions

- Most participants were willing to answer the COVID questionnaire
- We captured half of the diversity that we typically get
 - This is largely due to the COVID questionnaire not being translated to Spanish early on
- Data will change as we:
 - Think about the effect of time
 - As we assess caregivers
 - As we assess Latinos
- Thank you to:
 - Allison Ardolino, Kirsten Evans, Juliana Gamino, Jonathan Greenberg, Caroline Meuser, Kelly Pun, Faye Sheppard, Carly Tocco, Nelly Velasco, and Xiaoyi Zeng