

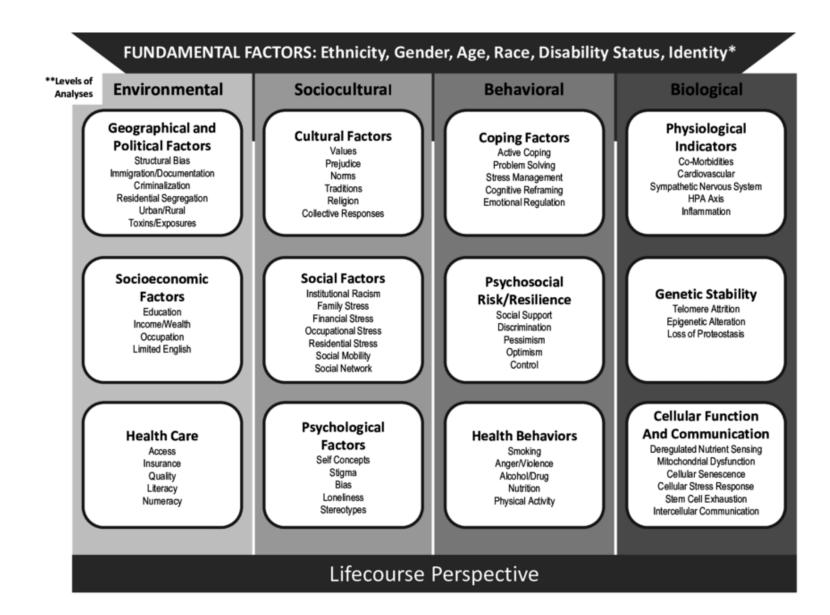


# SDoH and neuroimaging markers for AD

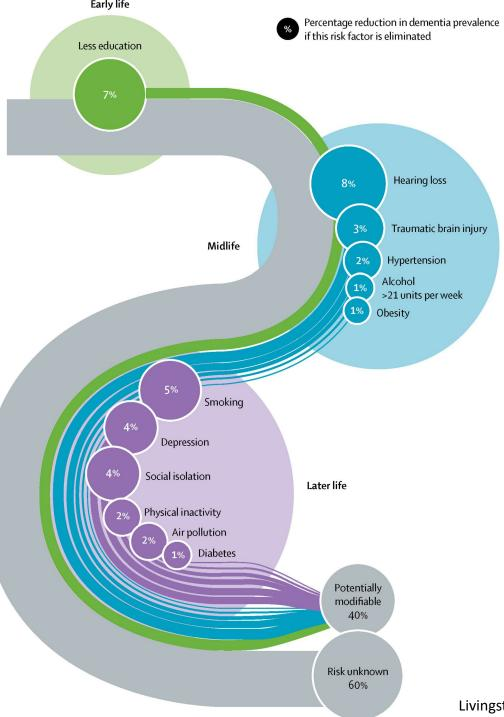
Kacie Deters, PhD
Assistant Professor
UCLA | Integrative Biology & Physiology kdeters@g.ucla.edu



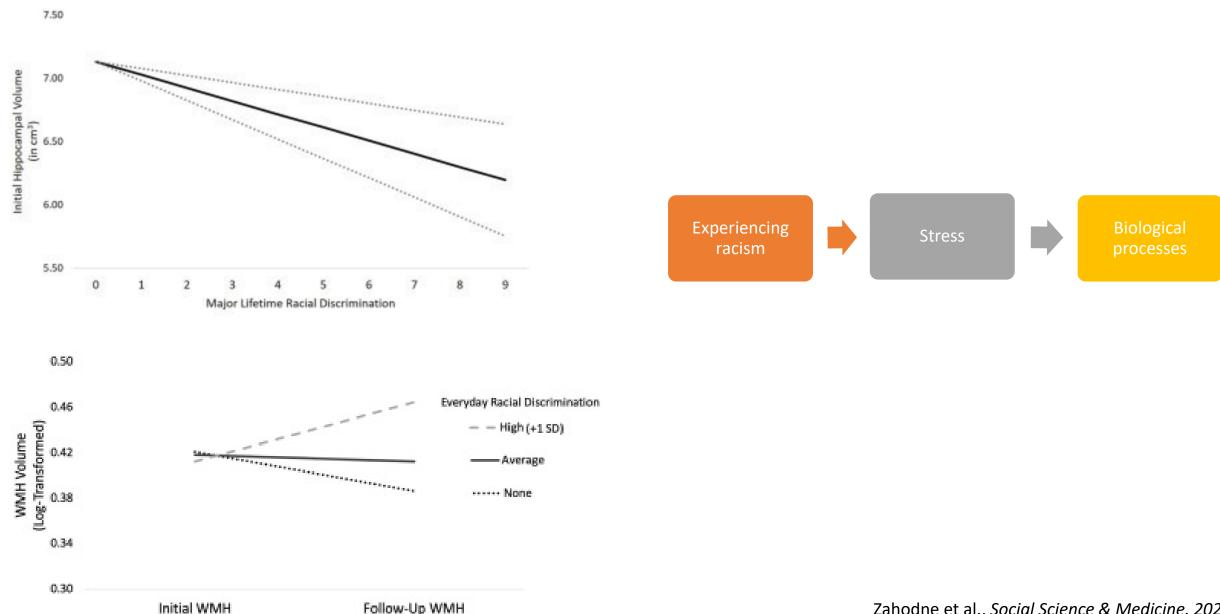
### Health Disparities Research Framework



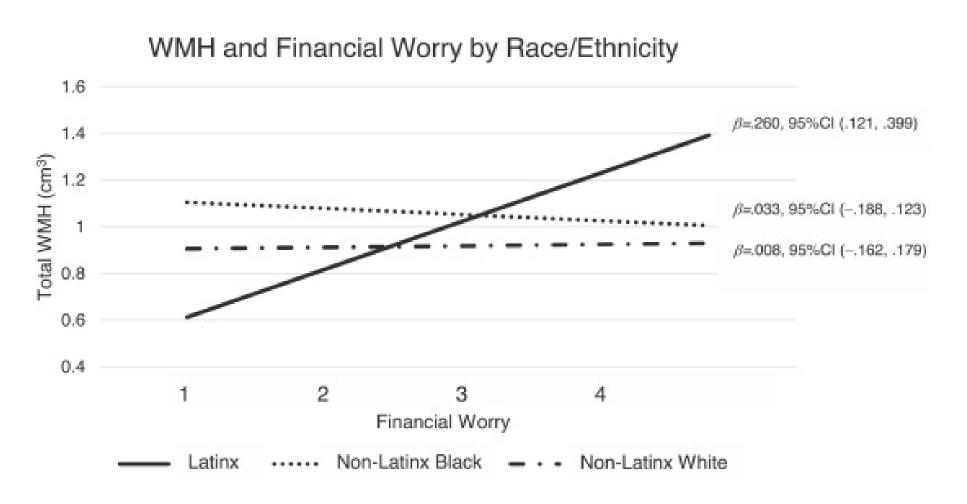
# Modifiable Risk factors for disease



## Discrimination and MRI measures of brain aging



# Greater financial worry is associated with more WMH in Latino participants



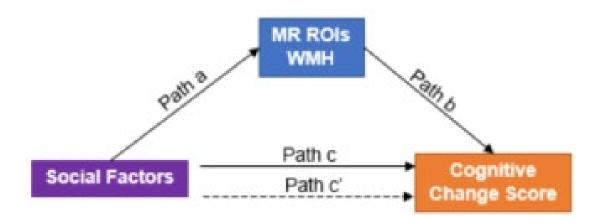
# SDoH leads to higher vascular burden, problems with current drug trials

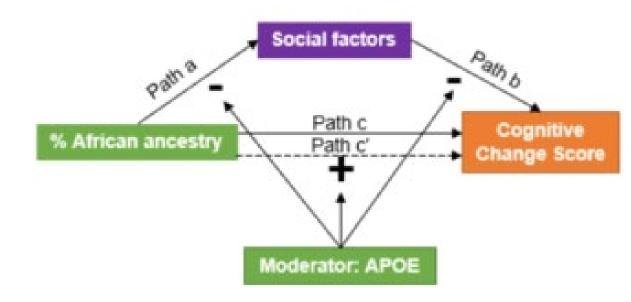
Increased CVD in Black Americans.

- → Issues with amyloid-related imaging abnormalities (ARIA)?
- → Are anti-amyloid drugs <u>safe</u> for Black Americans?

No difference (PET)
Higher (PET)
No difference (CSF)
No difference (CSF)
No difference (CSF)
No difference (PET)
No difference (CSF)
No difference (PET, plasma)
Lower (PET)
No difference (PET)
Lower (PET)
No difference (plasma)

### The role of SDoH on cognition





### Acknowledgements



#### **UC Los Angeles**

-Dr. April Thames

**Faculty Mentors** 

- -Dr. Gina Poe
- -Dr. Stephanie Correa



- -Katelyn Mooney
- -Ose Kadiri
- -Sonita Moss





#### **UC San Diego**

- -Dr. Sarah Banks
- -Joy Stradford
- -Xinran Wang

#### **Key Collaborators**

- -Dr. Lisa Barnes, Rush University
- -Dr. Timothy Hohman, Vanderbilt University
- -Dr. Jennifer Manly, Columbia University
- -Dr. Adam Brickman, Columbia University
- -Dr. Reisa Sperling, Brigham and Women's Hospital

#### **Funding**

- -NINDS K01
- -AD-RCMAR
- -NIA Diversity Supplement

